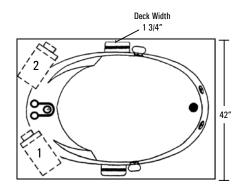


# **CARMEL**

# LUXURY SERIES MODEL # AI6042D

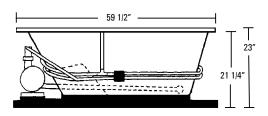


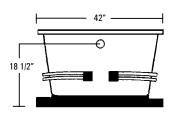


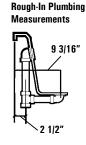












# **SPECIFICATIONS:**

### **GENERAL SPECIFICATIONS:**

Tub Size 59 1/2" x 42" x 23"

151 cm x 107 cm x 58 cm

Bathing Well 42" long

24 1/2" wide 22" interior depth

Shipping Weight 193 lbs. / 87 kg Tub Weight Filled 703 lbs. / 319 kg Gallons to Overflow 70 gal. / 265 L

Gallons to Operate 51 gal. / 193 L

#### **ELECTRICAL SPECIFICATIONS:**

Pump 1.75 HP; 12 AMP; 110V Requirement 15 AMP; 110V, separate circuit

required protected w/ Class A GFCI

Optional Heater
Requirement
1.5 kW; 12.5 AMP; 110V
15 AMP; 110V, separate circuit
required protected w/ Class A GFCI

# STANDARD EQUIPMENT:

#### 7 Hydrotherapy Jets including:

- $\hbox{- 4 Full Size Pressure-Flo Hydrotherapy Jets}\\$
- 2 StressEaz Neck & Shoulder Therapy Jets
- 1 Recessed Rotary Massage Jet

#### **Aquatic Quality Features:**

- 1.75 HP Run-Dry Pump with 20-Minute Timer
- Bath-Side On/Off Electronic Button
- "Quiet Pad" Anti-Vibration Pump Mount for Quiet Pump Operation
- 2 Color Matched Grab Bars
- 2 Arm Rests
- Slip Resistant Floor
- Pre-leveled ABS Support Base
- Heat-bent Rigid PVC Piping for Optimum Sanitary Conditions
- Durable, Easy to Clean, Lucite® Cast Acrylic Surface
- Available in 8 Standard No-Charge Colors

UL & IAPMO Listed, Factory Tested Limited Lifetime Warranty

- **OPTIONAL EQUIPMENT:** Chromatherapy LED Lighting
- Comfort Pillow Oval or Rectangle
- Jet Finish
- Chrome, Polished Brass, Gold, Polished Nickel or Satin Nickel
- · Grab Bar
  - White, Biscuit Chrome, Polished Brass, Gold,
     Polished Nickel, Satin Nickel or Oil Rubbed Bronze
- 1.5 kW Inline Maintenance Heater
- · Lift & Turn Waste and Overflow
  - Chrome, Polished Brass, Gold, Polished Nickel, Satin Nickel or Oil Rubbed Bronze
- Cable Drive Waste and Overflow
  - Chrome, Polished Brass, Gold, Polished Nickel, Satin Nickel, Oil Rubbed Bronze or Color Matched (Bone, White and Biscuit Only)
- Factory Installed Rigid ABS Tile Flange
- 2 HP, 3-Speed Run-Dry Pump Upgrade
- Optional Pump Location
- Remote Pump Location
- Color Matched Acrylic Skirt
- Hand Held Jet Chrome or Polished Brass
- Premium Colors

All acrylic colors featured by Aquatic match the industry's leading fixture manufacturers.

Fax-On-Demand Document # 1032



The manufacturer accepts a 1/4" variance. There are variations on each tub and specifications are subject to change as we improve upon our product as required. The dimensions needed for site preparation and structure building should be measured from the tub: Aquatic Industries, Inc. assumes no responsibility for preparatory work.

800.555.5324